SHC6400 Enlarge the Windows 11 keyboard

Enlarge the Windows keyboard keys text size for a better visibility.

Enlarging the Windows 11 keyboard

From the Home display

- 1. Tap the Windows icon.
- 2. Tap Settings.

Pinned					
Pinned				A	ll apps >
0	w	×	•		
2	Word	Excel	PowerPoint	Device Settings	Camera
Ö	N	-			
Settings	OneNote	File Explorer			
Recomme	nded				More >
-					
Se Rya	n e se se				Ċ

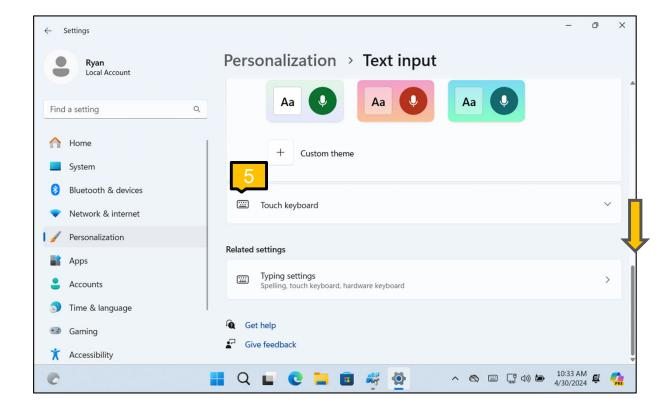
Enlarging the Windows 11 keyboard

- 3. Tap Personalization.
- 4. Tap Text input.

← Settings	-	o x	
Ryan Local Account	Personalization		
Find a setting C	Lock screen Lock screen images, apps, animations	>	
A Home	Iext input Touch keyboard, voice typing, emoji and more, input method editor	>	
System Bluetooth & devices	Exact Becent apps and items, folders	>	
3 vork & internet Personalization	Taskbar Taskbar behaviors, system pins		
Apps Accounts	A Fonts Install, manage	>	
 Time & language Gaming 	Device usage Select all the ways you plan to use your device to get personalized tips, ads, and recommendations wit Microsoft experiences.	:hin >	
X Accessibility			
C	🚦 Q 🖬 💽 📜 🖪 💞 💇 🔷 🗠 🖾 🖓 🍉 🖽		

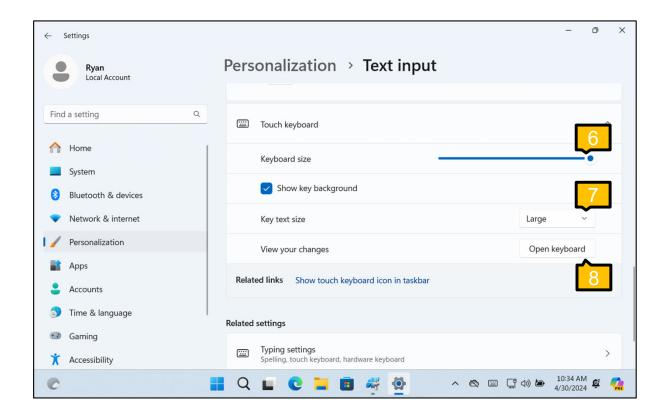
Enlarging the Windows 11 keyboard

5. Tap Touch keyboard.



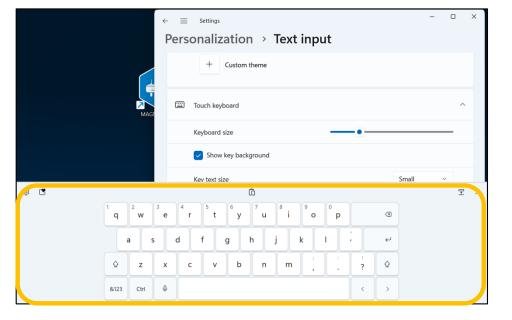
Enlarging the Windows 11 keyboard

- 6. Use the side scroll bar to adjust the size.
- 7. Tap Large from the Key text size dropdown menu.
- 8. Tap Open keyboard to view your changes.



Windows 11 Keyboard Before and After

Before



After

 ← ≡ settings Personalization > Text input 	-	o ×
+ Custom theme		
MAGE Touch keyboard		^
Keyboard size		-•
B (1)		E ×
¹ q ² w ³ e ⁴ r ⁵ t ⁶ y ⁷ u ⁸ i ⁹ o ⁰ p		$\langle \times \rangle$
a s d f g h j k l		\leftarrow
	?	♤
&123 Ctrl 🔱	<	>

